Train Loyal Companions, LLC


"Unleash Your Potential"



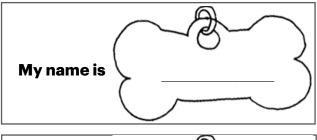
It's Cool to Be Kind!

A youth humane education activity and coloring book promoting kindness towards all.

Written & Illustrated by: Leslie Hudson, CPDT Certified Professional Dog Trainer




All About Me!

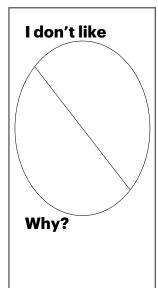


A drawing or photo of me.











My favorite food is





My favorite pet is _____.

Draw it.



Please note, this information is for a general guide and does not warrant guarantee that these suggestions will prevent injury.

A Pledge of Kindness

TO THE STATE OF TH

I pledge to myself, On this very day, To try to be kind, In every way.

To every pet & person,
Big or small,
I will help them,
If they fall.

When I love myself,
And others, too,
That is the best,
That I can do.



Strong people lift others up, they don't put others down. It is cool to be kind! Be an animal advocate by speaking up and providing a hand to help.



🦀 How to Greet a Dog 🗳

Be Smart and Safe: As easy as 1, 2, 3...



1) Look then Ask the Owner to Say Hi

When you see a dog on a leash with their owner, first look at the dog's body language to see if it is friendly and okay to approach. Remember to walk up slowly instead of running. Always ask the owner for permission to pet the dog before greeting the dog. Ask, "May I please pet your dog?"



Be sure to never run to or away from a dog. If a dog jumps on you, stand still like a tree. If the dog knocks you down, curl up like a rock until the dog goes away or someone comes to help.



2) Say Hello to the Dog by Allowing a Sniff

After getting permission from the owner to greet their dog, ask the dog by showing the dog your fist for a sniff. Allowing a dog to sniff your fist is like saying "hello" in dog language and helps dogs feel safer around you.



Remember L.A.S.T. = Look, Ask, Show, Touch

3) Gentle Petting After Dog Greets with a Sniff


Once the dog has said hello with a sniff and seems comfortable, slowly and gently reach under their chin to pat them on the chest or neck. Keep an eye on the dog's body language.

How can you tell if a dog is safe to meet you?						



Pet Safety

Pet safety is very important! It's essential to learn how to greet dogs properly and understand their body language. Make sure your pets get the best training and vet care to keep them safe and healthy. Always be safe and do *not* approach a dog that is sleeping, eating, scared, hiding, growling, chained up, or behind a fence. Instead of reaching over a dog's head or hugging them, gently pet them under the chin or on their chest. It's also important to respect how pets feel and always play with them safely. Remember, it is best to pet a dog under the chin on the chest!



Washing your hands after playing with or touching animals is really important! It helps keep you healthy by getting rid of any germs or dirt that might be on your hands. Clean hands keep you safe and let you enjoy more time with your furry friends! Wash up after play before going on with the rest of your day.

Pet Safety Promise

Fill in the words below after you make a promise to stay safe with all animals.

				Advocate
I will always be	to animals and		for them.	Ask
Every time I see a dog I a	am going to	, not	•	Eating
I will be sure to	the owner before petti	ng a dog that is c	on a	Kind
 I will not approach or to 	uch a dog that is	or	•	Leash
 If a dog jumps on me, I v 	will he still like a	or if know	sked down then	Rock
		01 11 K1100	cked down then	Run
I will curl up like a	·		\sim	Sleeping
	If you see a stray dog, owner, or a dog that is away from it. Ask an a lost dog to an animal clocal animal shelter. We should be on your pet	sn't friendly, stay dult to report the control officer or /hat information	the the	Tree Walk

Animal Advocates


Being an animal advocate means speaking up for animals and ensuring they are treated with kindness and respect. As an animal listener, you pay attention to what animals need and how they feel, even when they can't use words to tell you. By helping just one animal at a time, you can make the world a better place for all creatures. Whether they are big or small, every animal deserves to be cared for and protected. Remember, you can save the world, one animal at a time—big or small, advocate for them all!

As a pet owner, it's your responsibility to make sure your pet is happy, healthy, and safe. This means providing them with good food, clean water, regular vet visits, and lots of love and attention. It's also important to ensure your pet is trained and knows how to behave around people and other animals. Being a responsible pet owner is a big part of being an animal advocate because you're caring for an animal who depends on you.

Youth animal advocates can make a big difference, too! Even if you don't have a pet, you can still help animals by learning about them, sharing what you know with others, and speaking up if you see an animal in need. Whether it's volunteering at an animal shelter or rescue, helping a lost pet find its way home, or just being kind to the animals you meet, every little bit counts.

By being a responsible pet owner and an animal advocate, you're helping to create a better world for all animals!


Do not forget that pets need exercise and playtime, too!



- Share, never steal.
- Handle and play gently; no wrestling, hard handling, or rough play.
- Teach and play polite games like "find it" or "fetch".



Pet Overpopulation & Lost Pets




Pet overpopulation happens when there are too many pets and not enough homes for them. This can lead to many animals not having a family to care for them. One way to help prevent pet overpopulation is by making sure pets are spayed or neutered. This simple procedure helps control the number of animals being born, so fewer pets end up without homes. By taking this important step, you're helping to make sure every pet has a chance to be loved and cared for.

Lost pets are another big problem. Sometimes pets get scared or curious and wander away from home. To keep your pet safe, it's important to make sure they always have an ID tag with your contact information. Microchipping your pet is another great way to help them get back to you if they ever get lost. A microchip is a tiny device placed under the pet's skin that can be scanned to show your contact details. By keeping your pet properly identified, you're making sure they can find their way back home if they ever get lost.

You can help prevent both pet overpopulation and lost pets by being a responsible pet owner. If we all do our part, we can make sure more pets find happy homes and stay safe with their families. Remember, every little action you take helps make the world a better place for animals!

Help Blue find his way through the maze and back home.

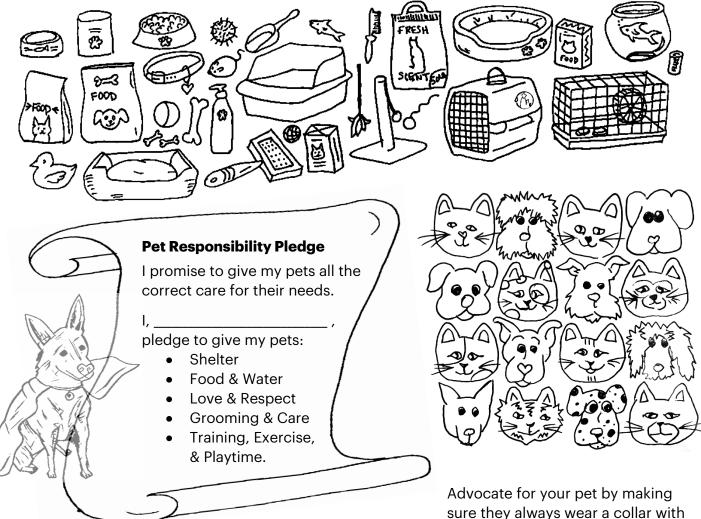


Every day, thousands of pets are born for whom no homes exist. Only 1 in 10 will find a home. Please be responsible and spay or neuter your pets!



Pet Ownership Responsibility

Getting a pet is exciting. It also comes with big responsibility. Before adopting an animal, you need to have the right supplies to take care of your pet. Pretend you are getting a pet. What do you need? Circle, color, or draw the items you will need for your new friend.



Pet Word Search

Find all the pet related words in the puzzle.

\mathbf{E}	Α	R	\mathbf{F}	\mathbf{T}	\mathbf{T}	Ρ	Y	K	В	
М	V	\mathbf{E}	E	Α	U	R	E	\mathbf{E}	U	
Α	\mathbf{E}	0	C	\mathbf{T}	Α	R	S	\mathbf{T}	N	
D	I	C	L	И	S	\mathbf{T}	\mathbf{T}	\mathbf{E}	N	
K	G	\mathbf{P}	Α	C	\mathbf{F}	M	Α	\mathbf{L}	Y	
L	D	C	М	R	\mathbf{L}	J	Α	\mathbf{F}	E	
Α	U	C	I	Н	S	I	F	Н	U	
W	В	\mathbf{E}	G	E	R	В	I	\mathbf{L}	R	
K	N	D	0	G	\mathbf{P}	L	R	\mathbf{z}	М	
D	G	Т	P	A	E	N	Т	IJ	G	

BEST
BUNNY
CANARY
CAT
DOG
FEED
FISH
FRIEND
GERBIL
GUINEA PIG
HAMSTER
LOVE
PET
TURTLE
WALK

Advocate for your pet by making sure they always wear a collar with an ID tag and a rabies tag. This simple step helps keep your pet safe and makes it easier for someone to help them to get their way back home if they ever get lost.





Wildlife vs. Pets

Learn about and advocate for them all!

Pets

Ant Farm Ball Python Bearded Dragon Betta Fish Bunny Cat Chicken

> Corn Snake Cow

Dog

Gerbil Goat

Goldfish Hamster

Hermit Crab

Horse Leopard Gecko

> Mouse Parakeet Rat

Turtle

What animals can you draw?



Wildlife

Bald Eagle

Gray Squirrel

Great Horned Owl

Indiana Bat

Mallard Duck

Mink

Muskrat

Opossum

Otter

Raccoon

Red Fox

Red Tailed Hawk

Striped Skunk

White Tailed Deer

Wild Turkey



Learn about them. Leave them alone. Love and advocate


for them.

What makes wild animals different from pets?





What is a Feral Feline?



A feral feline is a cat that has lost the ability to socialize with humans. A feral cat is shy or skittish and more behaviorally like a wild animal. TNR stands for Trap - Neuter - Release. TNR programs help stop pet overpopulation. If you see a cat with an ear tip or ear notch, it means it has been part of a TNR program.

**Animal-Related Careers



Animal Assisted Therapist

Animal Health Inspector

Animal Groomer

Animal Photographer

Animal Farmer or Farm Worker

Barn or Farm Manager

Horse Trainer and Exercise Rider

Animal Lawyer

Grant Writer

Animal Management

Nature Park Ranger (DNR)

Animal Nutritionist

Animal Pooper Scooper (Kennel work)

Animal Chiropractor or Massage Therapist

Animal Shelter Worker or Manager or Volunteer

Pet Adoption Counselor

Professional Dog Trainer

Aquaculture Farmer

Marine Biologist

Marine Mammal Trainer

Herpetologist

Animal Control Officer

Police Officer with K-9

Dog Walker and Pet Sitter

Emergency Veterinarian

Veterinarian Animal Behaviorist

Exotic and Wild Animal Vet

Humane Educator

Livestock Appraiser

Pet Food Representative

Pet Store Worker or Manager

Riding Instructor

Small & Large Animal Veterinarian

Veterinarian Technician

Wildlife Biologist

Wildlife Rehabilitator

Zoo Director

Zoologist

What do I want to be now?



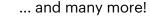




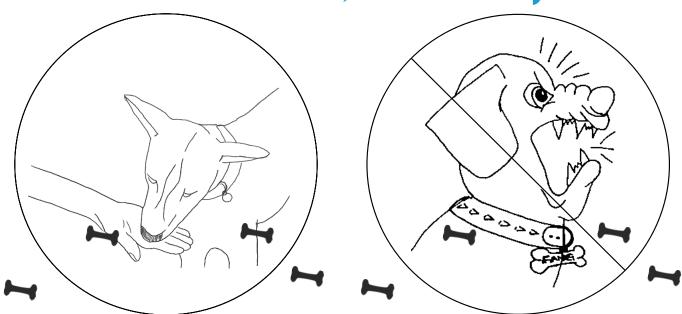






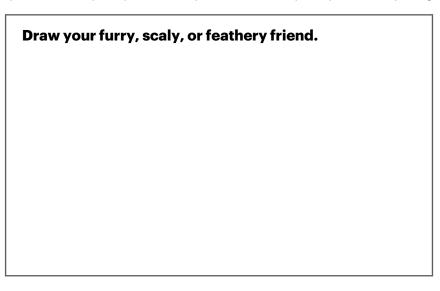


Be a Friend, Not a Bully.



How to Give a Dog a Bone

Advocate for a dog by giving a treat with an open palm. This protects your fingers in case the dog gets suddenly startled. Be sure not to yell, scream, or be mean to your friends. Learn and practice empathy and compassion. Read your pet's body language and speak up for them.





What does being an animal advocate, ally, and friend mean to you?

